





## FALCON G3161 GAS DOMINATOR PLUS OPEN TOP GAS RANGE

SPECIFICATION DETAILS	G3161
Total rating (natural and propane - kW - Nett)	26
Total rating (natural and propane - btu/hr - gross)	97,600
Inlet size (natural and propane)	3/4" BSP
Flow rate - natural (m³/hr)	2.70
Flow rate - propane (kg/hr)	1.90
Inlet pressure (natural and propane - mbar)	20 / 37
Oven operating pressure (natural and propane - mbar)	15 / 37
Hob burner rating * (natural and propane - kW)	5.3 x 4
Hob burner rating * (natural and propane - btu/hr)	19,900 x 4
Oven burner rating * (natural and propane - kW)	4.8
Oven burner rating * (natural and propane - btu/hr)	18,000
Oven dimensions (w x d x h - mm)	400 x 535 x 430
Oven shelf (w x d - mm)	400 x 535
Gastronorm compatibility	1/1
Weight (kg)	88
Packed weight (kg)	94
Packed dimensions (w x d x h - mm)	700 x 1000 x 1100

#### **KEY FEATURES**

- Two x twin cast iron pan supports Long-lasting and robust Vitreous enamelled oven chamber Easy to clean and to keep clean

- Piezo ignition to oven Simple, trouble-free operation Single, side opening oven door Retains heat within the oven chamber Oven has 5 shelf positions and allows 2 shelf cooking Versatile, ideal for a
- Laser-etched control icons Permanent, indelible markings

#### **ACCESSORIES**

### SIMILAR MODELS


#### **INSTALLATION NOTE**

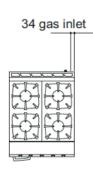
combustion and to allow easy removal of any such products that may present a risk to health. Please consult current legislation for details that relate to

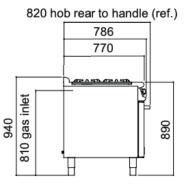




# DIMENSIONS MEASUREMENTS IN MM







End Elevation

Unit on castors is same height

